




#### Snow-White & Rose-Red

Illustrating the classic Grimm'f fairy tale of Snow White and Rose Red. Illustrations done in dip pen and watercolor scanned in and laid out in Indesign.

## Grimm's Fairy Tales





### Snow White & Rose Red

"Please don't be frightened. I would just like to warm myself by the fire, if I may." The bear said.




"Poor dear. Please, come in. Children, it's alright. Would you help get the snow off our guest's coat?" Their mother said. Snow-White and Rose-Red brushed the bear off and he growled happily.





#### **Snow-White & Rose-Red**

Final proof print of the fairy tale book was printed on regular printer paper with the cover printed on heavier cardstock. Hand-stitched together into a simple book.



# Ag Bh Cc Dd Ee Ff Gg Hh Ij Jj Kk Ll Mm Nn Oo Pp Qq Rr Ss T? Uu Vv Ww Xx Yy Zz

Fontosaurus

A custom font made from scratch featuring cut-outs of prehistoric creatures inside each letterform and character.







**Fontosaurus** Mock-ups showing ways that the font can be used.







**Insane Studios** Creating branding for the concept company Insane studios- a horror film studio.





 $\mathbf{5}$ 

#### Typefaces

Aa Bb Cc Dd Ee Ff Gg Hh Ii Jj Kk Ll Mm Nn Oo Pp Qq Rr Ss Tt Uu Vv Ww Xx Yy Zz

Aa Bb Cc Dd Ee Ff Gg Hh Ii Jj Kk Ll Mm Nn Oo Pp Qq Rr Ss Tt Uu Vv Ww Xx Yy Zz

Aa Bb Cc Dd Ee Ff Gg Hh Ii Jj Kk Ll Mm Nn Oo Pp Qq Rr Ss Tt Uu Vv Ww Xx Yy Zz

Aa Bb Cc Dd Ee Ff Gg Hh Ii Jj Kk Ll Mm Nn Oo Pp Qq Rr Ss Tt Uu Vv Ww Xx Yy Zz

Aa Bb Cc Dd Ee Ff Gg Hh Ii Jj Kk Ll Mm Nn Oo Pp Qq Rr Ss Tt Uu Vv Ww Xx Yy Zz

#### Wordmark- Attic Antique This typeface should be used sparingly;

just for accent pieces such as titles, main headings, or other simple elements. Because this is such a sylized display typeface, it has some strong impact but isn't suitable for large ammounts of type.

#### Primary- Aileron

This is the primary typeface to be used with light, thin, regular, and bold variations available for variation. This is a simple san serif typeface and works well in many different sizes and for all kinds of design works. This should be the first choice when designing anything for the brand, though other typefaces can be used where appropriate.

7

#### Color



#### Insane Red

Greyscale

and wordmark.

When using the full color logo, it should always be in the "Insane Red" color. The icon and wordmark should never be done in different colors.

When needed, the logo can be put into

greyscale. Whatever tone of grey is being

used must be the same for both the icon





#### Black

The logo can be used in black and white both as black ink on a white or light colored background, or white on a black or dark colored background.

6

#### Identity



"Insane Red" Closest pantone: 187 Hex: a6192e RGB: 166, 25, 6 CMYK: 24, 100, 85, 17

#### Colors

The brands primary colors are "Insane" Red, black, and white. These should be the first choices in creating a design, though other colors could be used when and where needed. Darker or more "grungy" themes are preferred to fit in with the horror movie aesthetic.



The company's voice is carried through everything produced by it. Each member of the Insane Studio team represents the brand to the public. We are a fairly informal brand. Creating horror films, we try to have some fun but still be professional. When creating a design, refer to this guide for references and inspiration, but be creative. For informal projects, maybe you can add some textures or blood splatter. For more formal things, keep it cleaner.

8


#### **Insane Studios**

Pages from the branding guidelines for Insane Studios showcasing the use of the logo and wordmark, typefaces, branding colors, and ideas for the brand voice. Leona Manuppella leomork.com

## ne: 187







#### **Carpe Manus**

Creating a brand and packaging design for a cosmetics company with a line of healing salves. Logo design and illustration created for packaging.







#### **Carpe Manus**

Product box printed from template on heavy cardstock. Labels printed onto sticker paper for metal tin as well as small "easter egg" illustration inside of packaging.



The Literary Review | 2022

## Spanglish

Lizzette Gonzalez | Poem Leo Manuppella | Dip Per

3rd gen genetically But mouthwash will take the whitewash right out of me Cuz something that you can't see Is the Latina brewing up in me The hesitation of "oh does she speak?" Dos idiomas, fluently

They say, "there's no way you could be," But yes, My grandparents crossed the border for me And I won't hesitate when I say Soy mexicana Duranguense Con la sangre de zacatecas por mi padre.

Yet it's not enough Por que siempre tienen algo que decir Is the color of my skin the only thing that you see Cuz thats the negativity you bring to the 3rd gens like me.

We'll never be enough to fit into the categories you bring Judging left and right Esta gringa ni puede hablar But do your grandkids speak?

I might be whitewashed but I don't trash talk Cuz I bleed on two flags and yet I don't bleed enough on one.



#### **The Literary Review 2022**

Dip-pen illustration to accompany a poem titled "Spanglish" that discussed the feelings of being spanish american and being seen as "whitewashed".




The Literary Review | 2022

## Place

Sierra Angel | Poem Leo Manuppella | Dip Pen

Stars in the night sky softly danced and caressed the tips of the flames. Embers eagerly emerged from the glowing pile of sputtering firewood, eager to embrace our cozy, wool woven blankets. The smell of smoke effortlessly arose from the fire pit, clinging faintly to the crispy shell of the golden marshmallows. From guitar strings strummed passionate notes, each one prancing with the dwindling evening summer breeze, only embellishing its short fleeting rhythm.


Here we are safe. Here we are empowered. Under the night's dancing stars, Here we redeem our freedom.



#### The Literary Review 2022

Dip-pen illustration made to accompany a poem titled "Place" that talks about a safe and happy place outdoors around a firepit underneath the stars.





**Sticker Designs** I'm often creating miscellaneous illustrations and designs to turn into stickers for my shops on Redbubble and Etsy







**Sticker Designs** Of course, I cover my own water bottle with stickers made at home on printable vinyl.







#### Roastie

Packaging design for the concept brand Roastie, a small coffee shop that sells its own roasts of coffee flavors.





Roastie			
Coffee Beverages	12oz	16oz	20oz
Brewed Coffee Light, Medium, Dark, and specialty roasts available	\$2.00	\$2.25	\$2.75
Café Latte Espresso, steamed milk, topped with thin layer of foam	\$3.50	\$4.00	\$4.50
Cappuccino Espresso, steamed milk, topped with deep layer of foam	\$3.50	\$4.00	\$4.50
Café Americano	\$2.25	\$2.75	\$3.25

**Roastie** Cup, sign, and basic menu design for the coffee shop Roastie



